# Getting to Know AF4Q: An Introduction

November 18, 2010

Katherine Browne, Deputy Director Aligning Forces for Quality George Washington University

> Aligning Forces Improving Health & Health Care for Quality in Communities Across America

# **Evidence of Poor Quality**

- 50-50 chance of getting the right health care.
- Unnecessary care is rampant; the health system inefficient and wasteful.
- The US spends more on health care than any other country, but lags behind most major industrialized nations in outcomes and value.

## **A Little AF4Q History**



# What Could be Done?

## **Critical Assumptions:**

- Fixing health care requires local action.
- Real change requires all of the health care system's stakeholders to work together.
- Measurement and transparency are essential to drive quality improvement.
- Important to address BOTH ambulatory and inpatient care in tandem.
- Advancing multiple levers in unison would drive improvements further and faster

# Aligning Forces for Quality: A Bold Experiment



 Can those that pay for care, provide care, and receive care organize around a common goal...to ensure that their community provides high quality, patient-centered, and equitable care?

# What is Aligning Forces for Quality?

An unprecedented commitment by the Robert Wood Johnson Foundation to improve the quality of health care, reduce disparities related to race and ethnicity, and provide models for reform.

Within the 17 different Alliances of AF4Q exist local stakeholder groups charged with making sense of the quality problem in America and meeting it with local solutions.

Targeted Regions will Improve and Sustain High-Quality, Patient-Centered, Equitable Care by 2015 Multistakeholder Collaboration

Performance Measurement & Public Reporting

Consumer Engagement

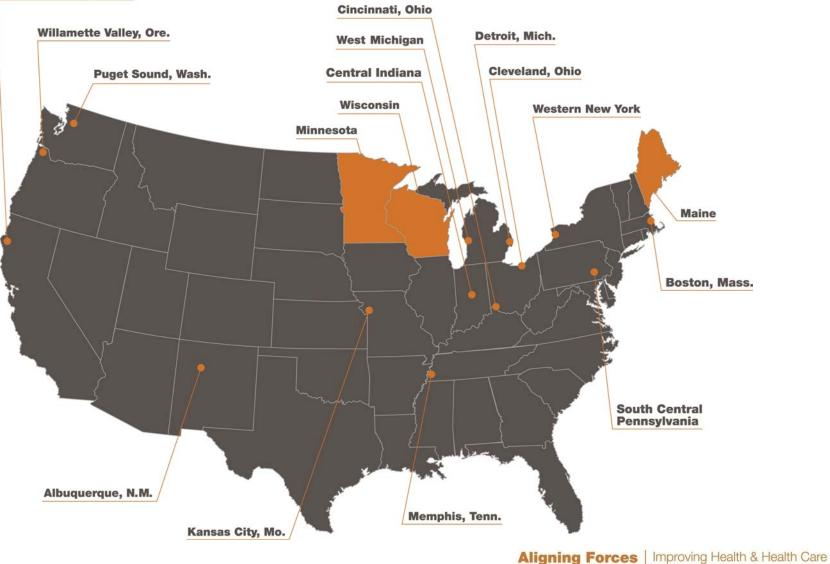
Quality Improvement

Equity

for Quality Improving Health & Health Care in Communities Across America

## **17 Communities Across America**


Humboldt County, Calif.



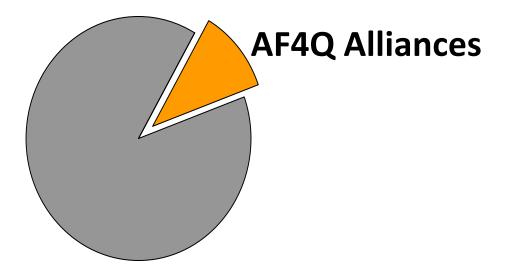
## The Who – AF4Q Alliances

**Albuquerque, NM:** Aligning Forces for Quality in Albuquerque **Boston, MA:** Greater Boston Aligning Forces for Quality **Central Indiana**: Indiana Health Information Exchange **Cincinnati, OH:** Health Improvement Collaborative of Greater Cincinnati Cleveland, OH: Better Health Greater Cleveland **Detroit, MI:** Greater Detroit Area Health Council Humboldt County, CA: Community Health Alliance of Humboldt-Del Norte Kansas City, MO: Kansas City Quality Improvement Consortium Maine: Maine Aligning Forces for Quality **Memphis, TN:** Healthy Memphis Common Table Minnesota: MN Community Measurement **Puget Sound:** The Puget Sound Health Alliance South Central Pennsylvania: Aligning Forces for Quality—South Central PA West Michigan: Alliance for Health Western New York: P2 Collaborative of Western New York Willamette Valley, OR: Oregon Health Care Quality Corporation **Wisconsin:** Wisconsin Collaborative for Healthcare Quality

# **Do We Have a Tipping Point?**



- 12.5% of the U.S. population
- Almost 15% of all PCPs in the U.S.
- 12% of U.S. hospitals



Multistakeholder Collaboration

Performance Measurement & Public Reporting

Consumer Engagement

Quality Improvement

Equity

for Quality Improving Health & Health Care in Communities Across America

# The How: Performance Measurement & Public Reporting

- Use common (nationally endorsed) standards to measure quality. Measures of clinical quality, patient experience, <u>and</u> efficiency/cost.
- Inpatient and ambulatory (medical group, sitelevel, or individual physician level) information widely available.
- Goal is to spur quality improvement and facilitate informed decision making by consumers.

## We've Made Progress!

### Table 2: Publicly Reported Ambulatory Performance Measures in AF4Q Communities, 2010

	Diabetes Care	Cardiovascular Care	Cancer Screening	Other*
Boston	√	√	$\checkmark$	√
Cincinnati	~		$\checkmark$	√
Cleveland	√	✓		√
Detroit	~	√	$\checkmark$	√
Humboldt County	√		$\checkmark$	
Kansas City	~	√	$\checkmark$	√
Maine	√	√		√
Memphis	√		$\checkmark$	
Minnesota	~	√	$\checkmark$	√
Puget Sound	~	√	$\checkmark$	√
South Central PA	√	√		
West Michigan	~			
Williamette Valley	√	√	$\checkmark$	$\checkmark$
Wisconsin	~	$\checkmark$	$\checkmark$	√

\*Includes performance measures related to asthma, depression, prescription use, weight control, adult pneumococcal vaccines, and pediatric care (immunizations, well child visits, treatment of colds and testing for sore throats).

## **Reporting on Physician Performance**

- 14 reports on ambulatory performance released
   Includes at least 16,240 physicians
- Reports driving improvements in care:
  - Cleveland: 33 of 34 practices improved diabetes care processes and/or outcomes
  - Minnesota: Tens of thousands of patients now meeting evidence-based treatment goals
  - Detroit: Focusing on diabetes and seeing results

Performance Measurement & Public Reporting

### Consumer Engagement

Quality Improvement

Equity

Aligning Forces | Improving Health & Health Care for Quality | in Communities Across America

# **Engaging Consumers**

- Patients are active managers of their health care and make informed decisions and choices about their doctors and hospitals.
- Consumer advocates and individual consumers are meaningfully participants in the Alliance.
- Comparative performance information should be displayed in a consumer friendly manner.



### SUCCESS WITH DIABETH

### ASK

LEARN

ACT

Campaign Partners 

 About the Campaign

### K What Your Doctor Should Be Doing For You



### Be Prepared

You might have side effects caused by your diabetes, but feel afraid to discuss them with your doctor. It might be physical problems that concern you, or feelings of guilt, being out of control, or depression. Don't pass off such concerns as being "just your diabetes."

### Be Honest About What's on Your Mind

It's OK to ask your doctor questions and to share what's worrying you. Be your own champion in achieving success with diabetes.

### A Checklist For Your Doctor Visit

The following chart lists the medical tests and exams that should be part of your regular office visits. It includes why each test is given, what the test result should be and how often the test is typically needed. Use this checklist as a tool to better communicate with your doctor and to make sure you are receiving ADArecommended care for your diabetes. Plus, you can download and print the doctor visit checklist for free.

## **Diabetes** CareKit

Helping people take control of their diabetes. Click on each item to download.

- A Diabetes Footprints Campaign brochure
- A doctor visit checklist
- A self-care checklist
- A Certified Diabetes Educator contact list
- A list of organizations striving to provide grea ٠ diabetes care

### Download the Complete CareKit ▶

### Campaign Partners Toolki

Helping our partners spread the word about grea diabetes care.

Download the Complete Toolkit ▶ Download Campaign Logo 🕨

Medical Test/Examination	Why The Test Is Given	What The Test Result Should Be (ADA-Recommended Goal)	How Often The T Is Typically Need	
A1C	Measures the average of all blood sugars over 2-3 months to evaluate how well your diabetes treatment plan is working	Below 7	Every 3-6 months	
Blood Pressure	Determines if medication is needed to control blood pressure and reduce	Less than 130/80mmHg	Every doctor visit	

Performance Measurement & Public Reporting

Consumer Engagement

Quality Improvement

Equity

Aligning Forces | Improving Health & Health Care for Quality | in Communities Across America

## Improving Quality in Hospitals and Physician Practices

- Hospital Quality Network (HQN)
  ✓ Reducing Readmissions
  ✓ Improving Language Services
  ✓ Increasing Throughput
  ✓ Transforming Care at the Bedside
- Ambulatory Quality Network (AQN)
  - Supporting communities in building infrastructure for primary care improvement

### **AF4Q Hospital Quality Network**

137 hospitals

Aligning Forces | Improving Health & Health Care for Quality in Communities Across America

An initiative of the Robert Wood Johnson Foundation.

#### Wisconsin

St. Mary's Hospital - Madison Holy Family Memorial Medical Center Hudson Hospital & Clinics Langlade Hospital Memorial Medical Center Mercy Medical Center - Oshkosh Ministry Eagle River Memorial Hospital Oconomowoc Memorial Hospital Reedsburg Area Medical Center Sacred Heart Hospital Sauk Prairie Memorial Hospital & Clinics St. Joseph's Hospital - Chippewa Falls St. Marv's Hospital Medical Center -Green Bay

#### Minnesota

Range Regional Health Services (Fairview University Medical Center - Mesabi) CentraCare Health System - Long Prairie Avera Marshall Regional Medical Center Rice County District One Hospital St. Mary's Hospital of Superior

#### Puget Sound, Wash.

Overlake Hospital Valley General Hospital Multicare Health System Good Samaritan Hospital Providence St. Peter Hospital Virginia Mason Medical Center

#### Humboldt County, Calif.

Jerold Phelps Community Hospital St. Joseph Hospital - Eureka Mad River Community Hospital

#### Willamette Valley, Ore.

Bay Area Hospital Lake District Hospital Pioneer Memorial Hospital Samaritan Albany General Hospital St. Anthony Hospital St. Charles Bend Medical Center St. Charles Redmond Medical Center Willamette Valley Medical Center Good Shepard Health Care System Mercy Medical Center - Roseburg Rogue Valley Medical Center Southern Coos Hospital Three Rivers Community Hospital Ashland Community Hospital Sky Lakes Medical Center Tuality Community Hospital Mid-Columbia Medical Center Oregon Health & Science University Silverton Hospital

Waukesha Memorial Hospital Columbia St. Mary's - Milwaukee Columbia St. Mary's - Ozaukee Fort HealthCare Howard Young Medical Center Ministry Saint Michael's Hospital St. Agnes Hospital St. Elizabeth Hospital - Appleton St. Joseph's Hospital - West Bend Memorial Hospital of Lafavette County Mile Bluff Medical Center Ministry Sacred Heart Hospital Ministry Saint Mary's St. Nicholas Hospital Our Lady of Victory Hospital St. Vincent Hospital - Green Bay

4

#### West Michigan

Mercy Health Partners - Muskegon Saint Mary's Health Care Spectrum Health Carson City Hospital North Ottawa Community Hospital Allegan General Hospital

#### **Central Indiana**

Community Hospitals of Indiana, Inc. DBA Community Hospital East Community Hospitals of Indiana, Inc. DBA Community Hospital North St. Francis Hospital and Health Center (Beech Grove) St. Vincent Hospital - Indianapolis St. Francis Hospial - Indianapolis Methodist Hospital - Indianapolis Clarian North Medical Center Clarian West Medical Center The Indiana Heart Hospital Wishard Health Services

#### Detroit, Mich.

St. Joseph Mercy Oakland Sinai-Grace Hospital Mount Clemens Regional Medical Center

#### Western New York

Kaleida Health Roswell Park Cancer Institute Brooks Memorial Hospital Buffalo General Hospital Niagara Falls Memorial Medical Center Erie County Medical Center Corporation

#### Maine

Blue Hill Memorial Hospital Maine Medical Center Penobscot Valley Hospital HD Goodall Hospital MaineGeneral Medical Center Penobscot Bay Medical Center Redington-Fairview General Hospital Central Maine Medical Center Eastern Maine Medical Center Mercy Hospital - Portland Mid Coast Hospital Rumford Hospital

#### Boston

Newton-Welleslev Hospital Beth Israel Deaconess Medical Center Tufts Medical Center

#### South Central Pennsylvania

York Hospital

#### Cleveland, Ohio

**Cleveland Clinic** Fairview Hospital Hillcrest Hospital Lakewood Hospital Lutheran Hospital

Marymount Hospital Medina Hospital South Pointe Hospital Huron Road Hospital St. Vincent Charity Medical Center The MetroHealth System

#### Cincinnati, Ohio

Dearborn County Hospital Euclid Hospital McCullough Hyde Memorial Hospital Inc. University Hospital St. Elizabeth Healthcare - Edgewood St. Elizabeth Healthcare - Florence Highland District Hospital

#### Albuquerque, N.M.

Heart Hospital of New Mexico Presbyterian Healthcare Services **UNM Hospitals** Lovelace Medical Center Lovelace Women's Hospital Lovelace Westside Hospital

Kansas City, Mo. Providence Medical Center

Saint Luke's Hospital The Children's Mercy Hospitals and Clinics Truman Medical Center Hospital Hill Truman Medical Center Lakewood St. Joseph Medical Center - Kansas City St. Mary's Medical Center - Blue Springs

#### Memphis, Tenn.

Methodist South Hospital Regional Medical Center at Memphis Methodist North Hospital

Care nerica

## **Aligning Forces for Quality**

Hospital Quality Improvement

Aligning Forces | Improving Health & Health Care for Quality | in Communities Across America

## AF4Q Hospital Quality Network (HQN) Three Distinct QI Programs

Reducing Readmissions	Increasing Throughput	lmproving Language Services
--------------------------	--------------------------	-----------------------------------

- Engage health care providers at all levels of the organization to improve the quality and safety of patient care;
- Identify potential disparities in the quality of care and develop a plan to ensure equity as a core component of quality; and
- **Develop and encourage the spread** of effective and replicable QI strategies, models and resources within the organization and across Aligning Forces communities.

## Hospital Quality Network: Reducing Readmissions

Improve heart failure care, reduce racial and ethnic disparities, and ultimately reduce avoidable readmissions by March 2012 as part of the *Aligning Forces for Quality* strategic initiative to improve and sustain high-quality, patient-centered, equitable care by 2015.

### • Hospitals receive consultation, coaching and tools to:

- 1. reduce 30-day readmission rates following heart failure hospitalization by  $\geq$  20% from baseline by March 2012
- 2. achieve and maintain  $\geq$  95% compliance on the heart failure Measure of Ideal Care by March 2012
- 3. standardize R/E/L data collection



## Hospital Quality Network: Improving Language Services

Improving the quality and safety of care, communication, and the delivery and availability of language services to limited English-proficient (LEP) patients by March 2012.

### • Hospitals receive consultation, coaching and tools to:

- 1. Better screen patients at admission for preferred and written language
- 2. Provide LEP patients receive both initial assessment and discharge instruction from qualified language service providers (both critical junctures for ensuring quality outcomes)

## Hospital Quality Network: Increasing Throughput

Increasing Emergency Department throughput and reduce racial and ethnic disparities by March 2012.

### • Hospitals receive consultation, coaching and tools to:

- 1. Increase Emergency Department throughput and reduce racial and ethnic disparities.
- 2. To help them improve select emergency department performance measures by 15% from baseline by March 2012

## **Aligning Forces for Quality**

**Ambulatory Quality Improvement** 

Aligning Forces | Improving Health & Health Care for Quality | in Communities Across America

## **Ambulatory Quality Improvement**

GOAL: Development of a sustainable regional ambulatory quality improvement infrastructure

- Technical Assistance
  - Support QI leaders and those implementing QI programs in the region – not in the "retail business"
- Peer-to-Peer Learning
- Ambulatory Quality Network Resource Repository
- Leadership Consortium

Performance Measurement & Public Reporting

Consumer Engagement

Quality Improvement

<u>Equity</u>

Aligning Forces | Improving Health & Health Care for Quality | in Communities Across America

# Ensuring not just Quality, but also Equality

- Standardize collection of patient race, ethnicity and language data
- Stratify and analyze data
- Use data to reduce disparities through quality improvement interventions

## Disparities is a failure in health care quality.

# forces4quality.org

Aligning Forces for Quality Improving Health & Health Care in Communities Across America Katherine Browne Deputy Director/Chief Operating Officer Center for Health Care Quality Department of Health Policy George Washington University 2121 K Street, NW, Suite 200 Washington DC 20037 202.994.4263 (direct) 202.994.3500 (fax) Katherine.Browne@gwumc.edu